

HAND DRYERS

Dualflow Plus

SENSOR OPERATED



M14A White finish



Black finish



M14ACS Satin finish

General description

- The Dualflow Plus is a fast, energy efficient, ecologic, hygienic & stylish hand dryer, suitable for high traffic facilities.
- "Hands in" model, it has two pairs of IR sensors on both sides of the upper covers for instant hand detection.
- Maximum air speed 410 Km/h.
- Dries hands in only 8 / 15 seconds.
- Motor power adjustable, allowing electricity consumption to be regulated (between 420 and 1.500W).
- It incorporates a HEPA filter medium that filters the solid particles in suspension (pollen, dust mites, tobacco smoke, etc.) significantly improving air quality.
- It can be delivered, optionally, with an ionizer ("Ion Hygienic" technology) that purifies the air through negatively charged particles (anions), eliminating most of the particles and germs carried by the air, making it more healthy and pure.
- Biocote® antimicrobial and antibacterial protection technology based on silver ions. These ions inhibit the reproduction of micro-organisms in the product throughout its lifetime.
- 30 seconds safety timer.
- Lowest noise level in its category. (62 dBA in ECO mode).
- Easy maintenance, it can be connected, optionally, directly to the main waste pipe of the bathroom to eliminate waste water from hand drying.

Components and materials

- COVER: made of high impact ABS.
- BASE PLATE: made of plastic PA6V0.
- MOTOR: high-speed class F universal brush motor, adjustable from 19000 to 30000 rpm, allowing electricity consumption and sound pressure to be regulated.
- HEATING ELEMENT: minimum waved wire NiCr heating element of 400W, mounted on a mica frame that incorporates a self-resetable thermal cut-off which disconnect the whole appliance. The heating element can be disconnected by means of an ON/OFF switch.
- HEPA FILTER MEDIA: cartridge that holds an HEPA filter medium that filters suspended solid particles (pollen, dust mites, cigarette smoke, etc.), notably improving the air quality. Furthermore, this cartridge also contains and activated carbon filtering medium that neutralizes odours and absorbs fumes and gases, helping avoid bad odours.
- IONIZER: cleans and purifies the air through negative ions (anions) which remove microscopic particles from the air making it healthier (optional).
- CONNECTION TO THE WASTE PIPE: optionally, and by means of a kit for the connection to the waste pipe, code KITDESM14A, the Dualflow Plus can be connected directly to the waste pipe. Thus, the emptying of the water tank is eliminated because the water always goes directly to the waste

Technical Specifications

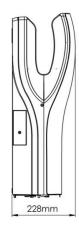
Voltage	220- 240 V		
Frequency	50/60 Hz		
Electrical Isolation	Clase I		
Total power	420 – 1,500 W		
Consumption	3.2 – 6.4 A		
Motor power	420 – 1,100 W		
Rpm	19,000 – 30,000		
Heating element power	400 W (with "ON/OFF" switch)		
Dimensions	665x320x228 mm		
Weight	8.3 Kg		
Cover thickness	3 mm		
Drying time	8-15 sec.		
Effective airflow	94-165m³/h −1,570-2,750 l/min		
Air velocity	234 – 410 Km/h		
Air temperature (10 cm	40 ºC		
distance/21ºC)			
Sound pressure (*) (at 2m)	62 – 72 dBA		
Protection rating	IPX4		

(*) Según la norma UNE EN ISO 11201:2010 V2

Dimensions







Dimensions: ± 4%

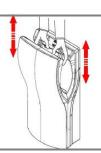
- INNER TANK: collects the water. It is removable and it has an external valve for easy emptying.
- Optionally, and by means of a kit for the connection to the waste pipe, code KITDESM14A, the Dualflow Plus can be connected directly to the waste pipe.
- AUTO CHECK-IN LIGHTING PANEL: for fast diagnosis of the dryer (green machine running, blue full tank, red check engine).
 Optical and acoustic warning of full tank.
- ODOR NEUTRALIZER: for a cleaner and more pleasant atmosphere in the bathroom. (optional).

Codes

HAND DRYE			ER CODES		
Cover material	Cover finish	Neither connection to the waste pipe nor ionizer	With connection to the waste pipe	With ionizer	With connection to the waste pipe and ionizer
ABS	White	M14A	M14A-DES	M14A-I	M14A-DES-I
ABS	Black	M14AB	M14AB-DES	M14AB-I	M14AB-DES-I
ABS	Satin	M14ACS	M14ACS-DES	M14ACS-I	M14ACS-DES-I

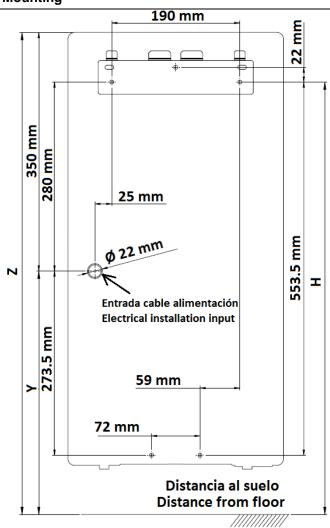
Operation

Place the hands between the air outflow valves, inside the hand dryer. The dryer will start automatically, and go on with no interruption as long as the hands are kept in the detection range of the sensor. Move the hands vertically in order to dry them completely. The appliance will stop 2 seconds after the hands are removed from the airflow.



Mounting

Recommended heights distance from the floor





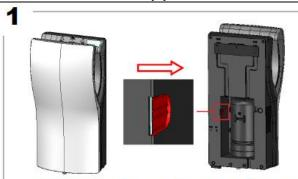


$$z = {92 \text{ cm} \over (36 \text{ 1/4"})}$$

$$H = {85 \text{ cm} \over (33 \text{ 1/2"})}$$

$$y = {57 \text{ cm} \atop (22 \text{ 1/2"})}$$

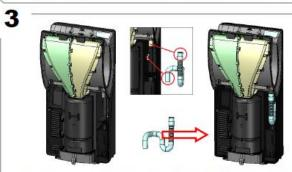
Connection to the waste pipe



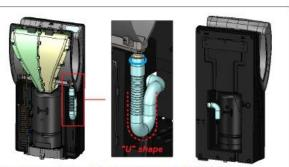
Break the flap on the rear side of the hand dryer base. Use a screwdriver and a hammer to do it more easily



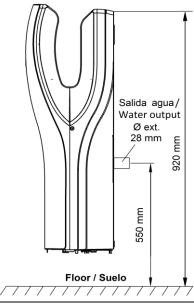
Disassemble the frontal cover and cut the original drain tube skim to the plastic union using a cutter



Introduce one end of the new tube through the new hole in the backside and fix the other side over the remaining part of the cut old tube using the provided flange



Confirm that the new tube maintains a "U" shape once assembled and connect the backside part of the tube to the waste pipe. Finally, assemble the frontal cover.



If the hand dryer is installed according to the installation instructions (upper back part of the dryer at 920 mm height), the main drain pipe installation should be approximately 450 mm from the water outlet height to the floor.

For other installation heights, the proportions shown in the figure on the left side must be taken into account.

Certificates and Qualifications







2

4





